MODEL 8510

FOR LADEN CONTAINER AND TRAILER HANDLING WITH RAIL MOUNTED OR RUBBER TYRED GANTRY CRANES



Standard supply includes:

- Mounting arrangement to fit crane
- Four vertical pendular ISO twistlocks
- Lifting eyes near twistlocks
- Hydraulic telescoping
- Hydraulic leg folding
- Hydraulic clamp and unclamp
- Solenoid valves for all hydraulic functions
- Four grapple legs foldable in an automatic sequence with block stacking feature
- Electrical and mechanical twistlock protection and indication system
- Electric extension and retraction protection system
- Electrical protection indication system for trailer handling
- Lift interrupt signal
- LED-indication lights

Spreader Model 8510 is a telescopic piggy back spreader for intermodal handling of laden ISO containers and trailers up to 41 tonnes. 8510 is designed for mounting on Rail Mounted (RMG) or Rubber Tyred Gantry (RTG) cranes.

The strong and basic concept offers advantages, such as two parallel telescopic beams, assuring max overlap. Beam sections are dimensioned to absorb not only the vertical, but also the very considerable horizontal forces.

TWISTLOCK SYSTEM

The twistlock system is manufactured in a rugged design and is well proven since many years. 8510 has hardened, pendulling ISO quick exchange twistlocks, hydraulically activated with electrical and mechanical interlocking against faulty locking and unlocking.

EXTENSION AND HYDRAULIC SYSTEM

Extension is powered by one hydraulic cylinder inside each beam. Double electric motor and pump assemblies assure simultaneous telescoping of both beams. The spreader can be operated with one electric motor and pump.

GRAPPLE LEGS SYSTEM

The leg arrangement is done according to the ELME patented system which is a load clamping system that involves all four foldable grapple legs

in an automatic sequence. Thanks to this feature the spreader can be lowered between containers that are block stacked front to front and side to side.

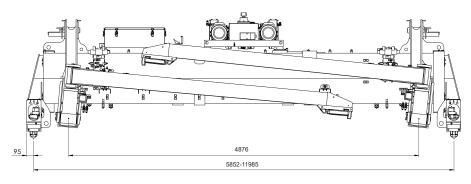
The feet are designed according to European standard and made of Strenx® 900E material (meets S 890 QL) to extend life time. Sensors (integrated in the feet) detect when the trailer is clamped and send signals to the indication system. To avoid unclamping, a signal is also sent as soon as the container/trailer is lifted off the ground.

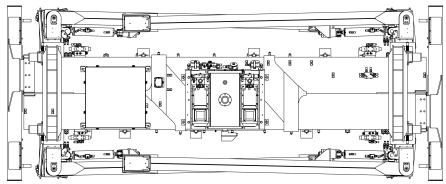
CONTROL AND PROTECTION SYSTEM

The control voltage on the spreader is always converted to 24V DC for safety and reliability. Electrical systems monitor the state of the spreader at all times. Indicator lights advise the operator when the spreader is correctly seated, locked or unlocked. Each signal is a precondition for the important protection functions of the spreader, such as twistlock activation, telescoping and lift interrupt.



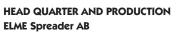
MODEL 8510





TECHNICAL SPECIFICATIONS	
Type of application	RTG, RMG
Type of lifting system	Four twistlocks or four grapple legs
Type of stacking	Stacking and block stacking
Spreader weight (TW)	11 000 kgs without extra equipment
Lifting capacity (SWL), spreader	41 tonnes ± 10 % eccentric load
Lifting capacity (SWL), piggy back	41 tonnes ± 10 % eccentric load
Lifting capacity (SWL), lifting eyes	4 x 10 tonnes
Twistlock	ISO pendular 20 mm
Telescopic positions	20, 30, and 40ft, B7
Telescoping speed from 20-40ft	< 25 sec.*
Leg clamping distance, min / max	1,766 ± 60 mm / 3,195 ± 60 mm
Leg centre distance	4,876 mm
Leg, down time / Leg, up time	< 29 sec.* / < 25 sec.*
Hydraulics, operating pressure up to	140 bar
Hydraulics, flow / tank volume	46 L/min (2x23) / 90 L
Power supply	400 VAC/50 Hz
Electrical motors	2 x 4 kW
Electric - control voltage	24 VDC
Colour	Signal yellow RAL 1003
Paint thickness	$220~\mu$ * Calculated speed at 20° C

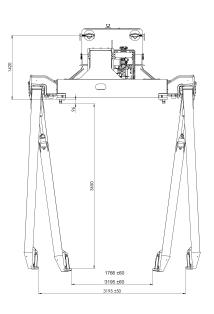
All specifications are subject to change without notice. A list of options enables you to adapt the product more precisely to your needs and further information is available on request.



Phone +46 476 558 00 Email sales@elme.com Website www.elme.com

SALES AND SPARE PARTS ELME Spreader Trading (Shanghai) Co., Ltd

Phone +86 21 5169 8922 Email sales.cn@elme.com





8510.



Hydraulic power pack.



Grapple leg foot, European standard.

SPARE PARTS ELME Americas Inc.

Phone +1 731 588 02 20 Email sales.us@elme.com



